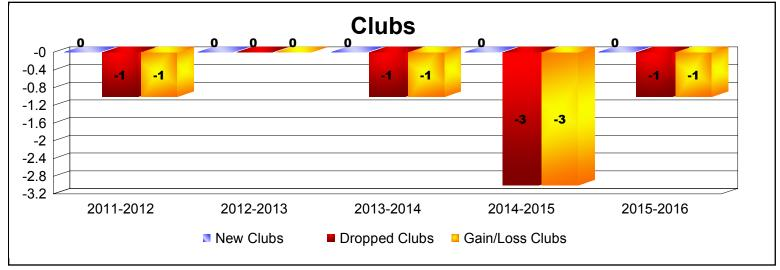
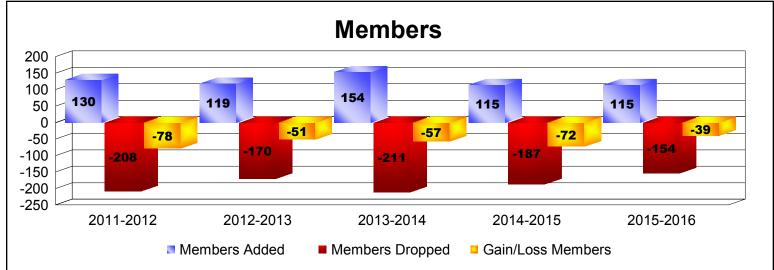
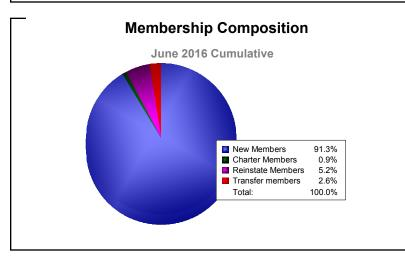
District 14 G

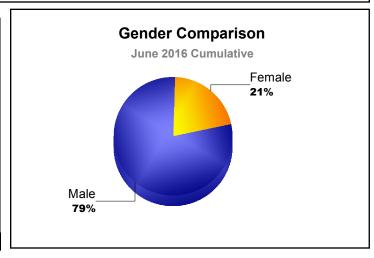
As of June 2016 Cumulative

Year	New Clubs	Dropped Clubs	Gain/ Loss Clubs	New Members	Charter Members	Reinstate Members	Transfer Members	Total Member Added	Total Members Dropped	Gain/ Loss Members
2011-2012	0	-1	-1	119	0	7	4	130	-208	-78
2012-2013	0	0	0	102	0	12	5	119	-170	-51
2013-2014	0	-1	-1	135	1	8	10	154	-211	-57
2014-2015	0	-3	-3	106	1	6	2	115	-187	-72
2015-2016	0	-1	-1	105	1	6	3	115	-154	-39
Average	0	-1	-1	113	1	8	5	127	-186	-59









MBR0065 Page 1 of 1 9/15/2016 10:41:21AM